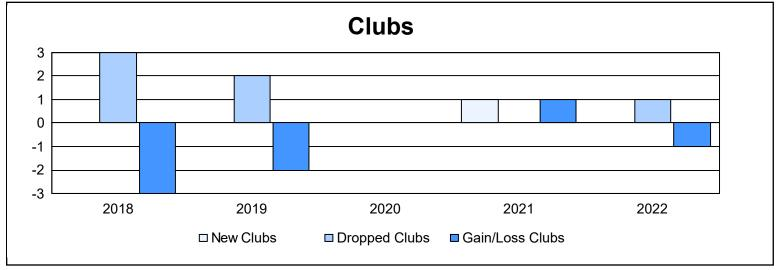
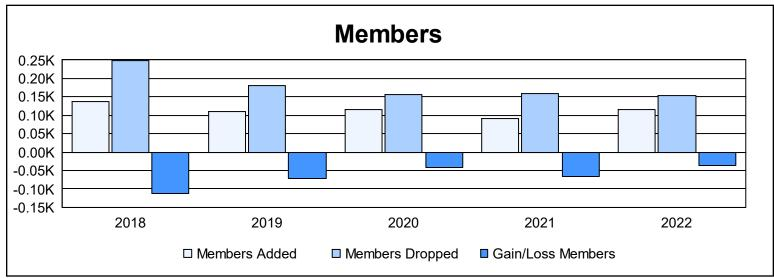
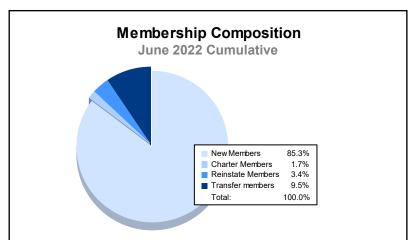
District 19 D

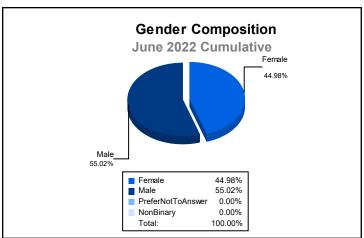
As of June 2022 Cumulative

Year	New Clubs	Dropped Clubs	Gain/ Loss Clubs	New Members	Charter Members	Reinstate Members	Transfer Members	Total Member Added	Total Members Dropped	Gain/ Loss Members
2017-2018	0	3	-3	118	0	5	14	137	249	-112
2018-2019	0	2	-2	99	1	7	2	109	180	-71
2019-2020	0	0	0	96	0	8	11	115	156	-41
2020-2021	1	0	1	55	17	11	9	92	159	-67
2021-2022	0	1	-1	99	2	4	11	116	153	-37
Average	0	1	-1	93	4	7	9	114	179	-66









MBR0065 Page 2 of 2 4/10/2023 8:12:06AM